

2022-2023 State of the Nation's Students

National Conference of State Legislatures Education Chairs Retreat

June 22, 2023

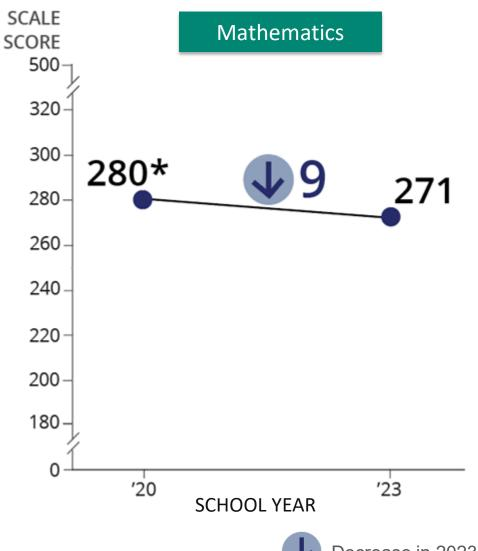
Post-Pandemic NAEP Assessments

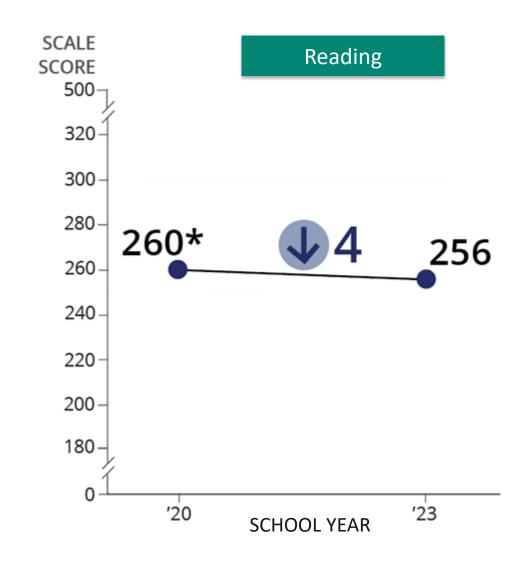
Assessment	Age/Grade	Test Dates	Last Tested
Long-Term Trend Reading and Math	Age 9	Jan-Mar 2022	2020
Main NAEP Reading and Math*	4 th and 8 th Grade	Jan-Mar 2022	2019
U.S. History and Civics	8 th Grade	Jan-Mar 2022	2019
Long-Term Trend Reading and Math	Age 13	Oct-Dec 2022	2019

^{*} Includes State and Trial Urban District data



Average scores lower than before pandemic

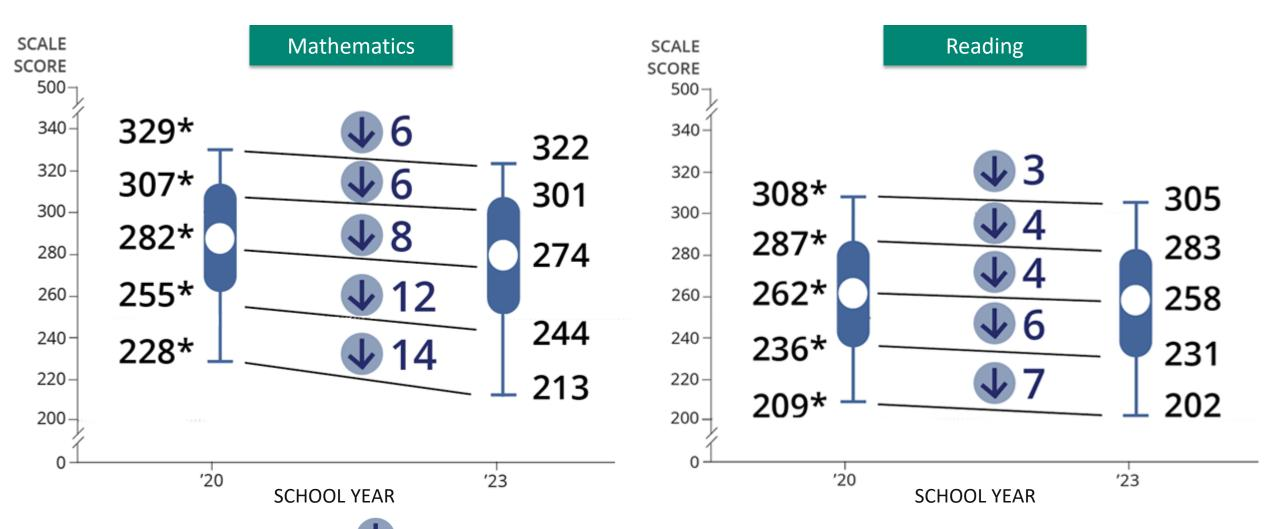




Decrease in 2023

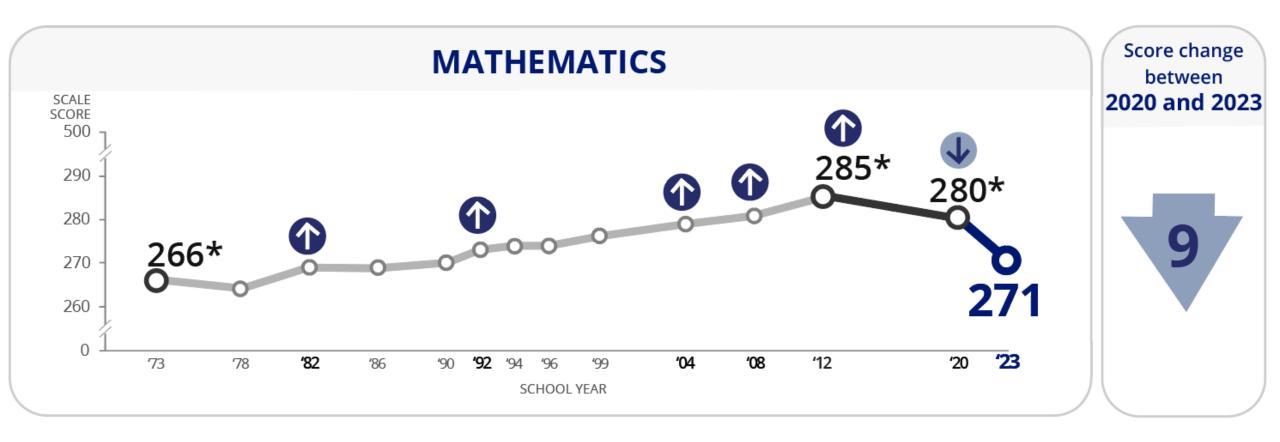
^{*} Significantly different (p < .05) from 2023.

Greater declines for lower-performing students





Scores similar to levels in 1990









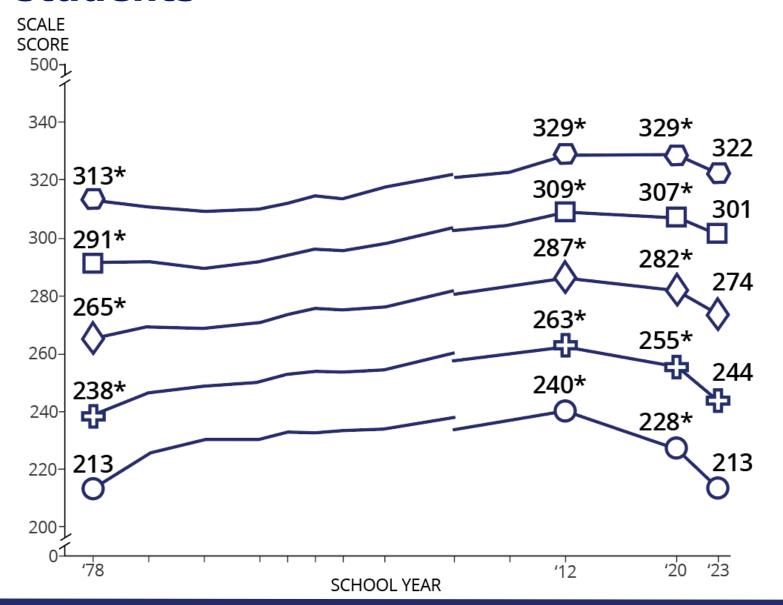
The score in the indicated assessment year was lower than the score in the previous year.

NOTE: Assessments prior to 2004 did not permit accommodations.

^{*} Significantly different (p < .05) from 2023.



Greater declines for lower-performing students

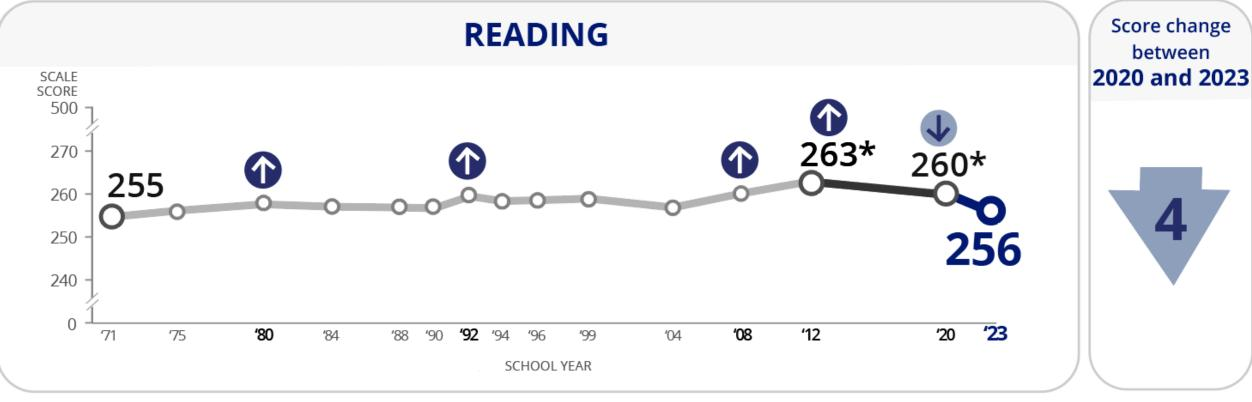


- 90th Percentile
- ☐ 75th Percentile
- 50th Percentile
- 25th Percentile
- O 10th Percentile

^{*} Significantly different (*p* < .05) from 2023. NOTE: Assessments prior to 2004 did not permit accommodations.









The score in the indicated assessment year was higher than the score in the previous year.



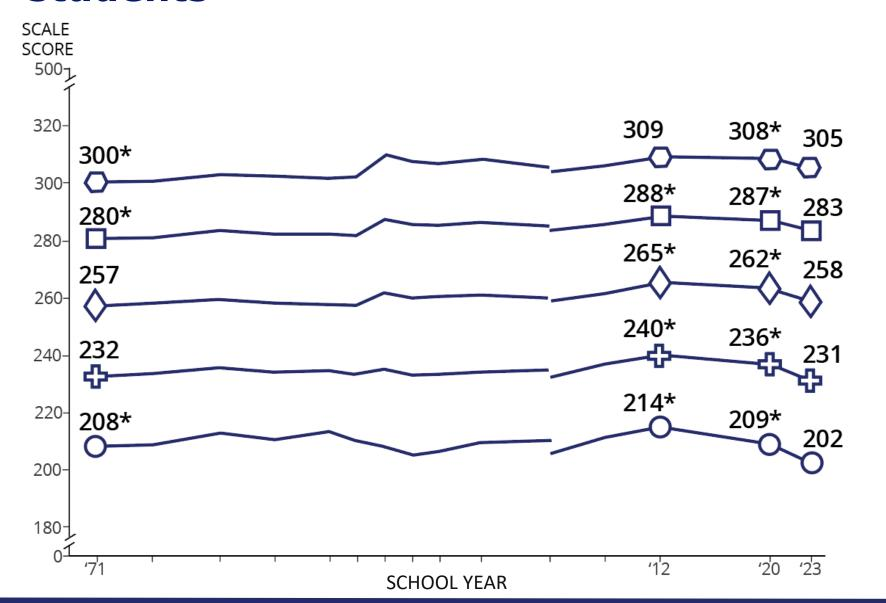
The score in the indicated assessment year was lower than the score in the previous year.

* Significantly different (p < .05) from 2023.

NOTE: Assessments prior to 2004 did not permit accommodations.



Declines for lower- and higher-performing students



- 90th Percentile
- 75th Percentile
- 50th Percentile
- 25th Percentile
- 10th Percentile

^{*} Significantly different (p < .05) from 2023. NOTE: Assessments prior to 2004 did not permit accommodations.

Key Takeaways



- 1. Substantial, pervasive, and persistent declines in student achievement in the pandemic era
- 2. Lower-achieving students lost the most ground, extending a pre-pandemic trend
- 3. Many more students failing to achieve at NAEP Proficient and NAEP Basic levels across grades and subjects
- 4. Score declines matter for students' and states' long-term economic success

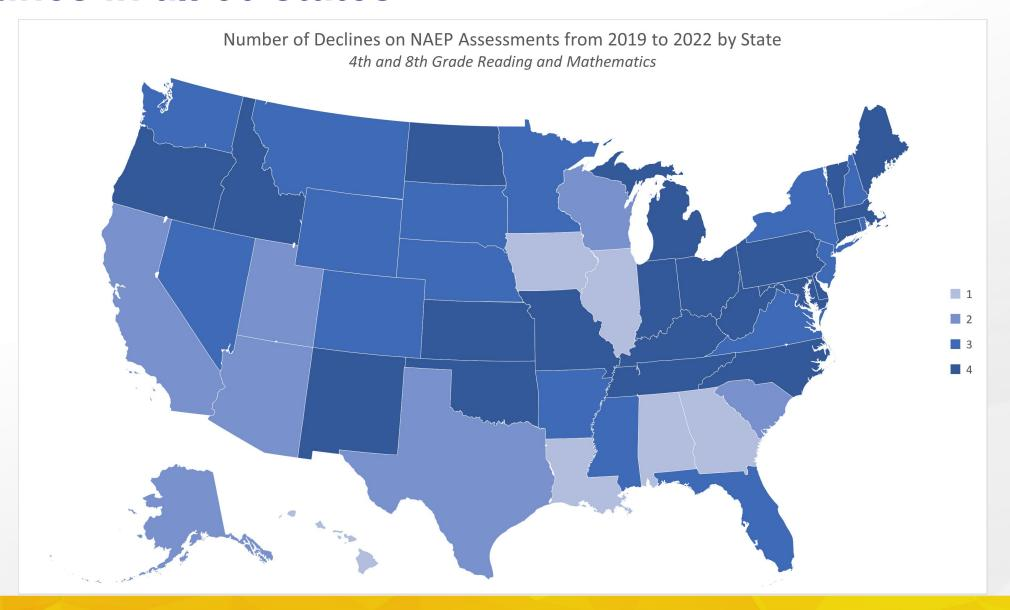
Post-Pandemic NAEP Assessments

Assessment	Age/Grade	Test Dates	Last Tested
Long-Term Trend Reading and Math	Age 9	Jan-Mar 2022	2020
Main NAEP Reading and Math*	4 th and 8 th Grade	Jan-Mar 2022	2019
U.S. History and Civics	8 th Grade	Jan-Mar 2022	2019
Long-Term Trend Reading and Math	Age 13	Oct-Dec 2023	2019

^{*} Includes State and Trial Urban District data



Declines in all 50 states







First ever math score decline





^{*}Significantly different (p < .05) from 2022.

Slide from the National Center for Education Statistics 2022 NAEP Mathematics Results at Grades 4 and 8 presentation.



First ever reading score decline

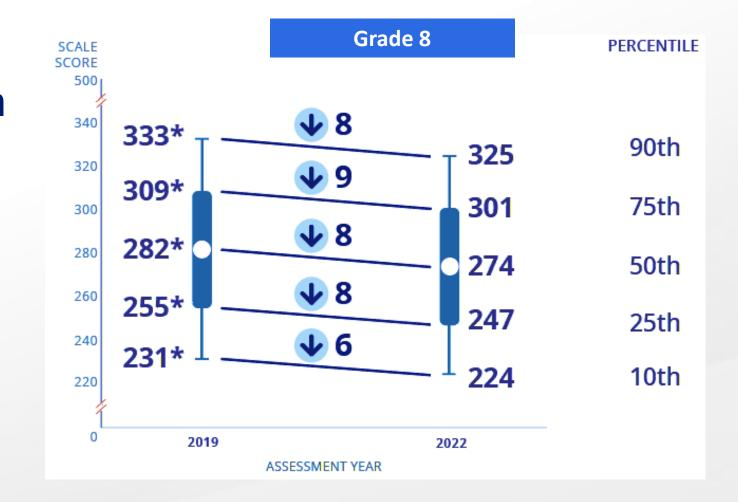




^{*}Significantly different (p < .05) from 2022. NOTE: Arrow indicates significant difference (p < .05) in 2022. Slide from the National Center for Education Statistics 2022 NAEP Mathematics Results at Grades 4 and 8 presentation.



Grade 8 Math: Declines for both High and Low Performers




Slide from the National Center for Education Statistics 2022 NAEP Mathematics Results at Grades 4 and 8 presentation.

^{*}Significantly different (p < .05) from 2022. NOTE: Arrow indicates significant difference (p < .05) in 2022.



Grade 8 Reading: Declines for both High and Low Performers



Slide from the National Center for Education Statistics 2022 NAEP Mathematics Results at Grades 4 and 8 presentation.

^{*}Significantly different (p < .05) from 2022. NOTE: Arrow indicates significant difference (p < .05) in 2022.



First ever math score decline





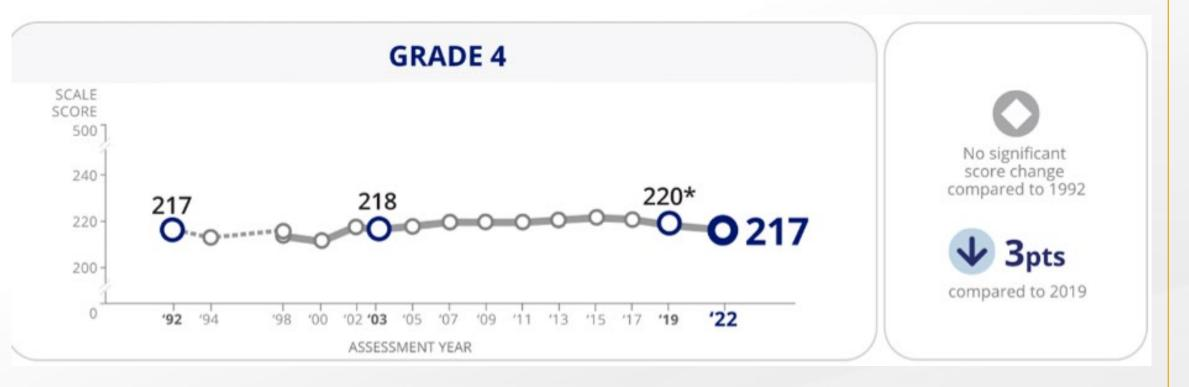
^{*}Significantly different (p < .05) from 2022.

Slide from the National Center for Education Statistics 2022 NAEP Mathematics Results at Grades 4 and 8 presentation.



First ever reading score decline





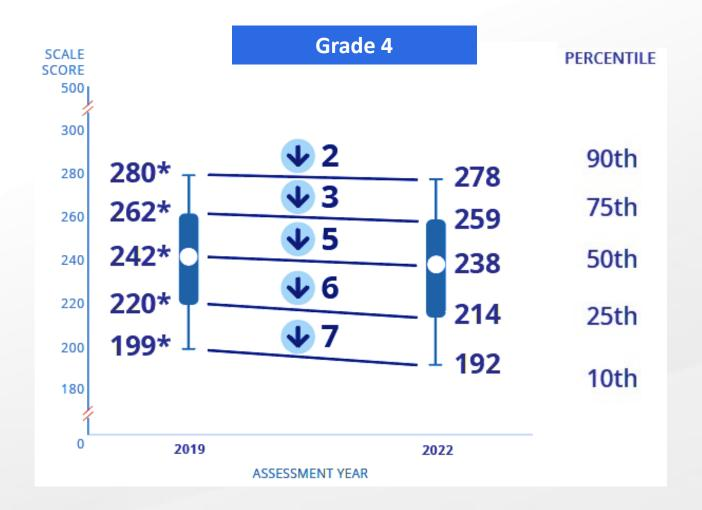
^{*}Significantly different (p < .05) from 2022. NOTE: Arrow indicates significant difference (p < .05) in 2022. Slide from the National Center for Education Statistics 2022 NAEP Mathematics Results at Grades 4 and 8 presentation.



Grade 4 Math: Growing Gaps Between High and Low Performers

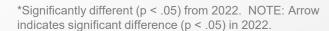


Slide from the National Center for Education Statistics 2022 NAEP Mathematics Results at Grades 4 and 8 presentation.

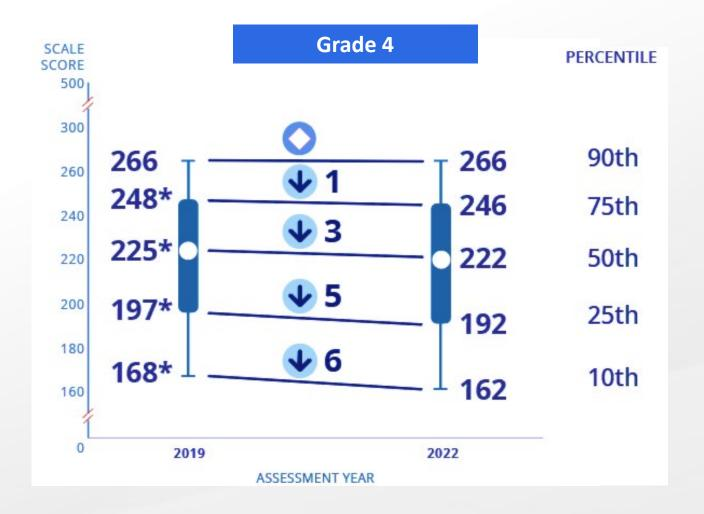




Grade 4 Reading: Growing Gaps Between High and Low Performers



Slide from the National Center for Education Statistics 2022 NAEP Mathematics Results at Grades 4 and 8 presentation.



Post-Pandemic NAEP Assessments

Assessment	Age/Grade	Test Dates	Last Tested
Long-Term Trend Reading and Math	Age 9	Jan-Mar 2022	2020
Main NAEP Reading and Math*	4 th and 8 th Grade	Jan-Mar 2022	2019
U.S. History and Civics	8 th Grade	Jan-Mar 2022	2019
Long-Term Trend Reading and Math	Age 13	Oct-Dec 2023	2019

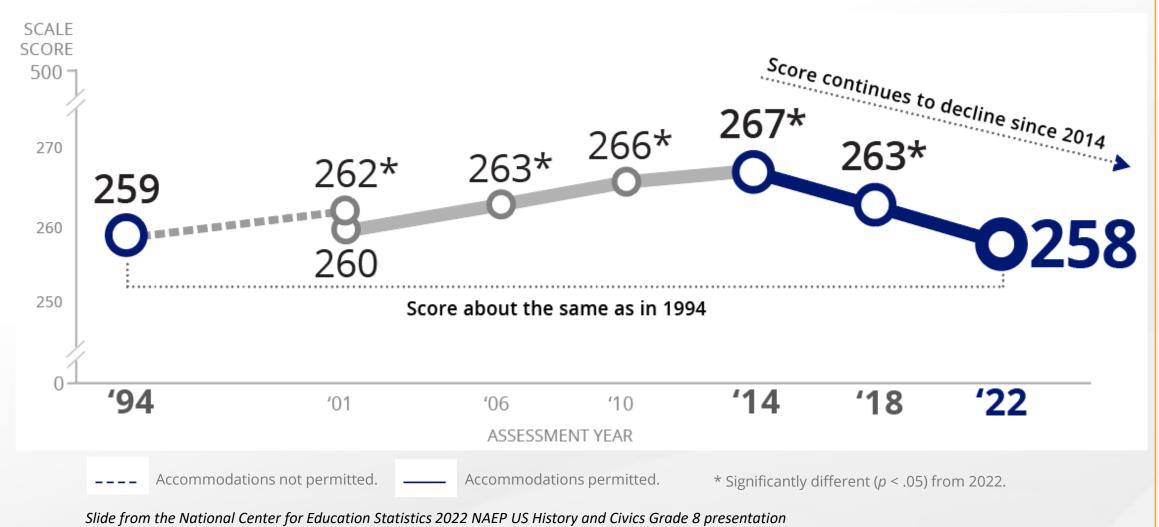
^{*} Includes State and Trial Urban District data





U.S. history continues decline since 2014

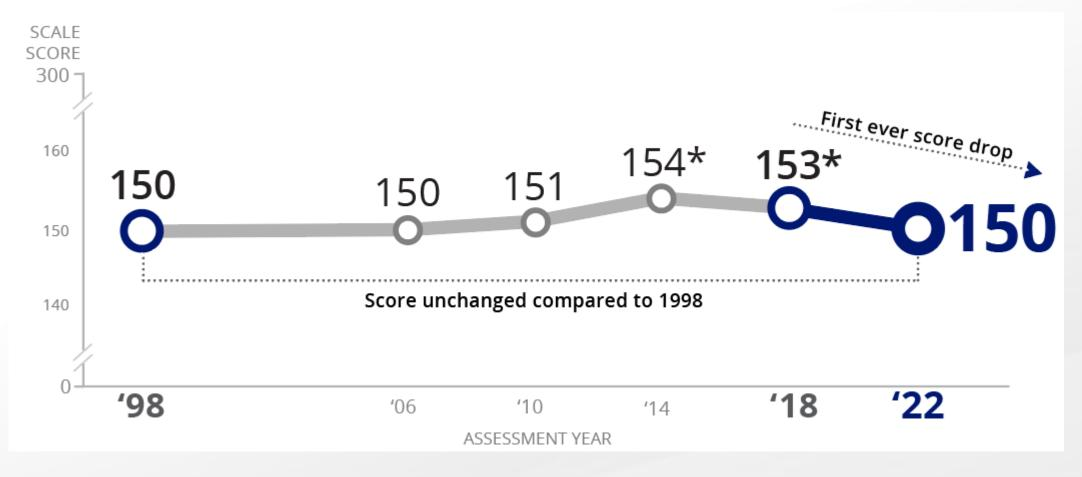






First ever score declines in civics





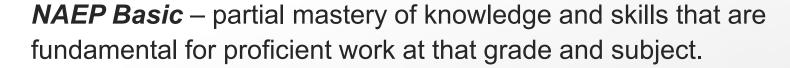
^{*} Significantly different (p < .05) from 2022.



NAEP Proficiency is the goal for students.

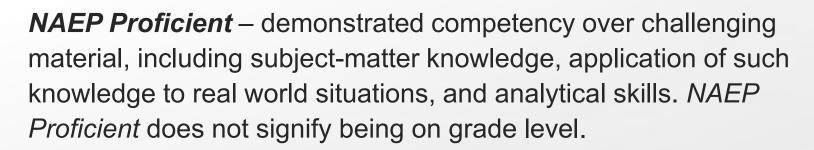














NAEP Advanced – superior performance beyond *NAEP Proficient*.

We expect eighth graders to be able to...



GRADE 8

READING



NAEP Basic

Identify basic literary elements such as the order of events, character traits, and main idea

MATH



NAEP Basic

Simplify expressions involving integers



NAEP Proficient

Make inferences and draw conclusions about literary elements such as character interactions and plot features



NAEP Advanced

Interpret descriptive or figurative language and how those impact the meaning of the text



NAEP Proficient

Apply strategies to solve Pythagorean Theorem*** problems



NAEP Advanced

Solve problems involving area, including composing and decomposing complex figures

We expect eighth graders to be able to...



Civics



NAEP Basic

Describe the structure and function of government.



NAEP Proficient

Identify separation of powers and checks and balances.



NAEP Advanced

Analyze the functions of the three branches of government.

U.S. History



NAEP Basic

Identify simple historical concepts in primary or secondary sources.²



NAEP Proficient

Read and interpret primary and secondary sources to make inferences and draw conclusions.



NAEP Advanced

Analyze primary and secondary sources to contextualize and explain historical ideas and events.

Below NAEP Basic at Grade 8

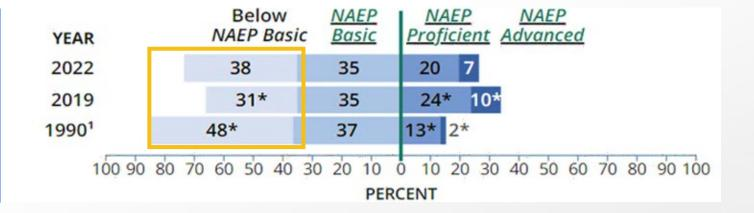


* Significantly different (p < .05) from 2023

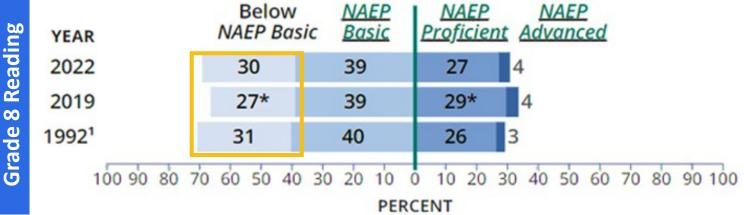
1 Accommodations not permitted

NOTE: NAEP achievement levels are to be used on a trial basis and should be interpreted and used with caution.

Math 00 Grade







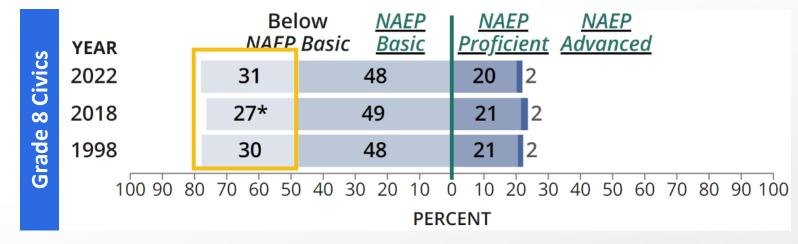
Below NAEP Basic at Grade 8

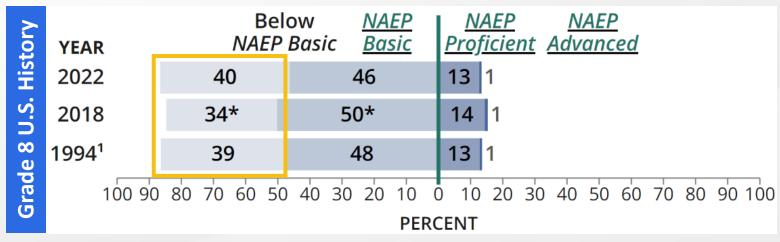


* Significantly different (*p* < .05) from 2023

1 Accommodations not permitted

NOTE: NAEP achievement levels are to be used on a trial basis and should be interpreted and used with caution.







Beyond achievement findings

Students report low confidence in their civics knowledge and skills. In addition, fewer students report taking classes that mainly focus on U.S. history.

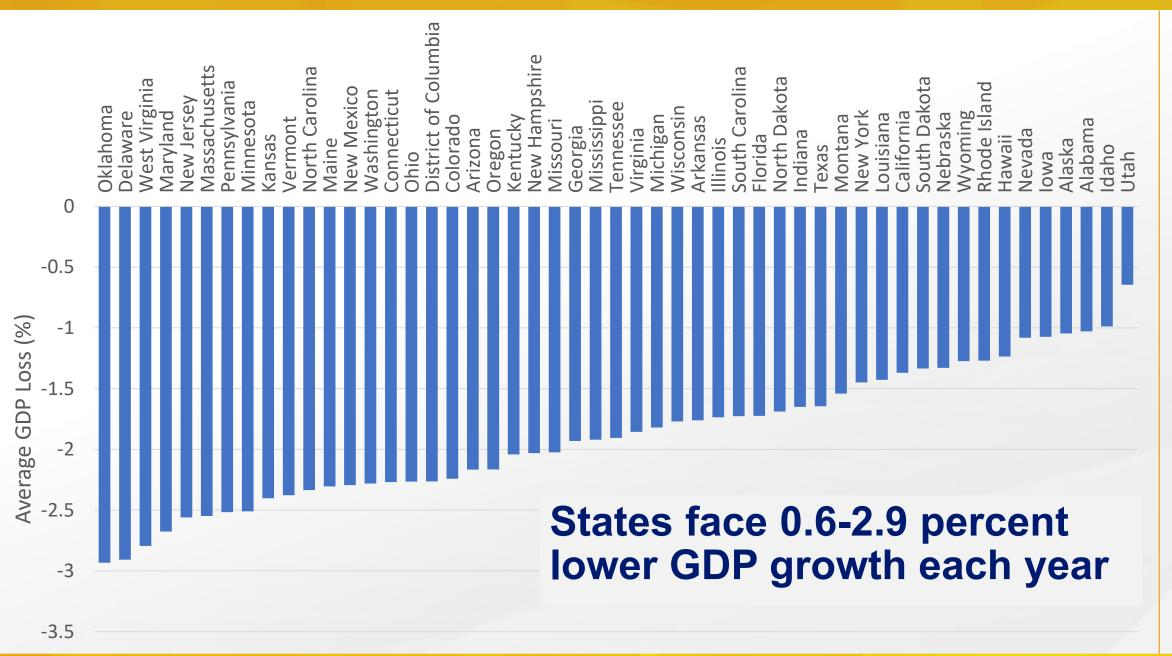
Fewer **students** report that they read for fun.

More **students** report having missed five or more days of school in the past month.

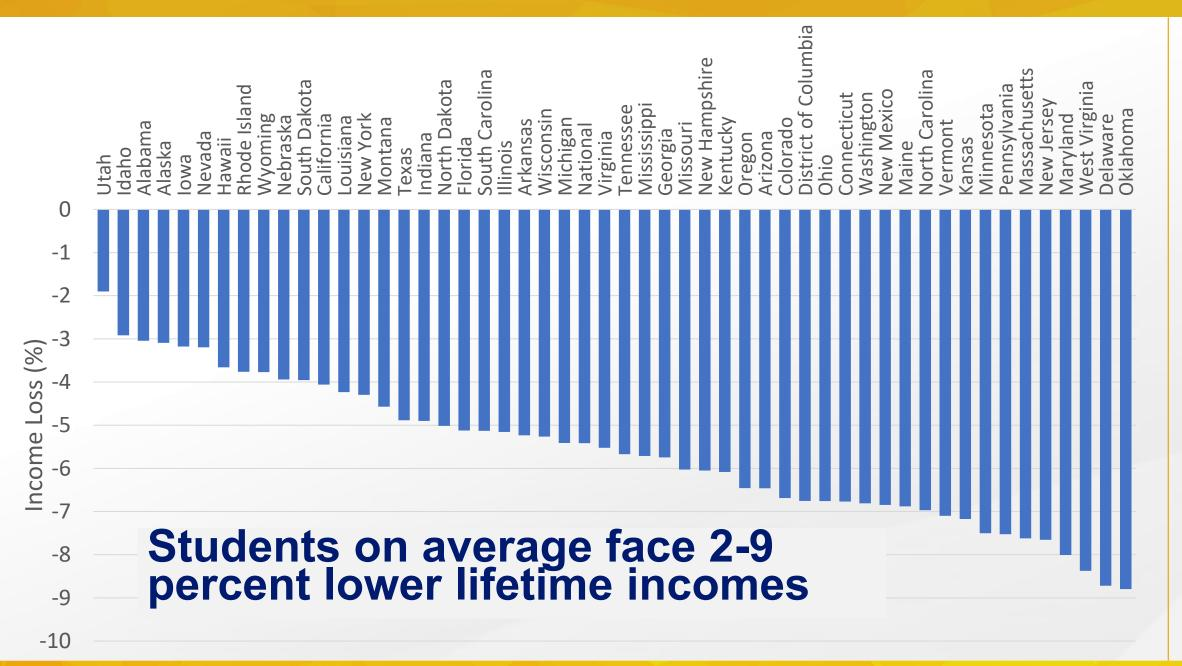


Beyond achievement findings

Teachers report feeling less inspired and more overworked. They also report lacking confidence in helping students close knowledge and skill gaps.











It's up to all of us to help districts and schools accelerate progress by

- Keeping expectations high
- Using evidence-based research
- Supporting educators
- Acting with urgency

...in service of student learning.



Decision-making should be centered on data

The Nation's Report Card, along with other data, provides critical information to inform and improve teaching and learning, including policy and practice decisions on pandemic recovery and long-standing systemic challenges that are worsening.



We can't move the goalpost just because we're running behind. We have to train harder, to run faster.

Beverly Perdue, Chair of the Governing Board and former North Carolina Governor (D) and Haley Barbour, former Chair of the Governing Board and former Mississippi Governor (R), writing in the Atlanta Journal-Constitution







QUESTIONS?

THANK YOU!

Help Lead the Nation's Report Card



The National Assessment Governing Board will be soliciting nominations for 6 open positions:

- ☐ General Public Representative Parent Leader
- ☐ Local School Board Member
- → Non-Public School Administrator
- ☐ State Legislator Democrat
- State Legislator Republican
- ☐ Testing & Measurement Expert

Submissions Open Sept. 5, 2023

We expect fourth graders to be able to...



GRADE 4

READING



NAEP Basic

Sequence or categorize events from a literary text

MATH



NAEP Basic

Locate whole numbers on a number line



NAEP Proficient

Describe the impact of a character's actions or explain how characters influence one another



NAEP Advanced

Determine the meaning of nonliteral phrases



NAEP Proficient

Add and subtract multi-digit whole numbers, fractions, and decimals in single and multi-step problems



NAEP Advanced

Understand and be able to use inverse operations* and simple ratios**



* Significantly different (*p* < .05) from 2023

1 Accommodations not permitted

NOTE: NAEP achievement levels are to be used on a trial basis and should be interpreted and used with caution.



